







2007

GSI Drying Systems
Portable Dryer and "T" Series
Tower Dryer Price List

Effective: July 16, 2007



Transport Kit Policy

If the transport kit will be kept longer than the stated terms of the invoice, payment needs to be received. Upon return of the kit, credit will be issued. If payment is not made, a 1% per month finance charge will be the responsibility of the dealer. When returning the kit GSI must have an RMA (return) number in order to process the credit. Light kits are required to pull dryers and are not provided.

Dryer Trailers

Allowable length 42' 0" Any combinations to = 42' 0"

Dryer Hauling Lengths

Model Length	Length
8	14' 9"
12	18' 9"
14	20' 9"
16	22' 9"
18	24' 9"
20	26' 9"
22	28' 9"
26	32' 9"
34	40' 9"
38	44' 9"

Additional Items

Hauling Additional items such as air systems and other accessories on dryer trailer must be pre-approved by the Newton Shipping Office. Shipping Items that will not fit on the dryer trailer will not be the responsibility of GSI

Cancellations or Changes

\$300.00 minimum or time and materials (which ever is greater) is charged to an order for any change made during production and \$2000.00 charge is issued for a dryer order cancellation during production.

Fuel Surcharges

The fuel surcharge will be based on the U.S. Department of Energy's weekly national average for diesel fuel. This information can be viewed on their web site: http://tonto.eia.doe.gov/oog/info/wohdp/diesel.asp. These prices are adjusted and posted each Monday and we will adjust our rate accordingly. Following is a chart of surcharge percentages related to diesel fuel pricing:

Price	per G	allon Fuel	Surcharge
2.80	to	2.899	18%
2.90	to	2.999	19%
3.00	to	3.099	20%
3.10	to	3.199	21%
3.20	to	3.299	22%
3.30	to	3.399	23%
3.40	to	3.499	24%
3.50	to	3.599	25%
3.60	to	3.699	26%
3 70	to	3 799	27%

Dryer Freight Charges

The following freight rates apply to GSI dryer shipments from Newton, Illinois:

Pulled Dryers - The delivery of a single module pulled dryer (any length) will be \$2.60 per mile (plus fuel surcharge). (The recommended transport kit will be required on all pulled dryers)

Hauled Dryers - The delivery of any hauled dryer or dryers to a single dealership will be \$2.70 per mile (plus fuel surcharge) per trailer load. (Note: Two dryers with a total basket length of 34' or less can be hauled on the GSI dryer trailer. Three dryers with a total basket length of 28' or less can be hauled on the GSI dryer trailer. 26' dryers cannot be combined with any length)

Hauled Dryers, Split Loads Between Different Dealers 150 Mile Radius of Each - The delivery of a dryer(s) combined with another dryer(s) from a different dealer will be \$1.60 per mile (plus fuel surcharge) per dealership. (Note: Two dryers with a total basket length of 34' or less can be hauled on the GSI dryer trailer. Three dryers with a total basket length of 30' or less can be hauled on the GSI dryer trailer)

All screens, augers, bearings and sheet metal parts are the same as the 1100 Series dryers.

Only the electronic controls are different.

All dryers now have same basket profile (108 is now taller)

Full heat continuous flow or auto batch

Dry and cool auto batch

Full safety control system

See through control panel door

Load and unload auxiliary starters

Waterproof controls

Solid state ignition

Externally adjustable vaporizers

Low speed vane axial fans with Blue Burn System on LP models

Internal and external meter roll cleanout

Heavy duty meter rolls and drive

Solid dividers, every two feet

Galvanized fan housing, control cabinet and auger housing

Perforated wet bin standard on all models



Wat Duals de Deu 9

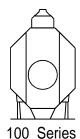
						Wet Bus		Wet Bush	
Model	Electric	al Power			Approx	He	at	Co	ol
Number	Phase	Voltage	Fuel	List Price	Dryer Wt	10 pt.*	5 pt.*	10 pt.*	5 pt.*
108	1 or 3	ALL	ALL	\$38,100.00	4,300 lbs.	260	420	165	220
112	1 or 3	ALL	ALL	\$42,900.00	6,300 lbs.	335	525	205	270
114	1 or 3	ALL	ALL	\$48,600.00	7,000 lbs.	390	610	245	320
116	1 or 3	ALL	ALL	\$53,000.00	7,500 lbs.	440	710	280	370
118	3	ALL	ALL	\$58,800.00	8,000 lbs.	505	815	320	430
120	3	ALL	ALL	\$63,000.00	8,700 lbs.	560	905	360	475
122	3	ALL	ALL	\$70,700.00	9,500 lbs.	610	990	390	520
126	3	ALL	ALL	\$80,800.00	11,000 lbs.	715	1,155	455	605

^{*} Measured in wet bushels per hour (BPH)

Add \$4000 list for GSI Moisture Manager Control when ordered with Dryer.

For CGA approval on above models add \$1100 list

Mat Duals als Full



All dryers now have same basket profilé (108 is now taller)

VISION Network Control System Integrated Moisture Control

Touch Screen Controls

Fan/Heater bypass

Every shutdown monitored and saved in the error shutdown history

Out of Grain--Unload Cleanout

Full heat continuous flow or auto batch

Remote capable control center

See through control panel door

Load and unload auxiliary starters

Low speed vane axial fans with Blue Burn System

Solid state ignition

Externally adjustable vaporizers

Internal and external meter roll cleanout

Heavy duty meter rolls and drive

Solid dividers, every two feet

Perforated wet bin standard

Waterproof controls

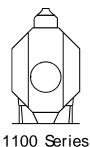


Model	Electrical Power				Approx	Wet Bus He		Wet Bush Co	•
Number	Phase	Voltage	Fuel	List Price	Dryer Wt	10 pt.*	5 pt.*	10 pt.*	5 pt.*
1108	1 or 3	ALL	ALL	\$46,600.00	4,300 lbs.	260	420	165	220
1112	1 or 3	ALL	ALL	\$51,400.00	6,300 lbs.	345	560	220	290
1114	1 or 3	ALL	ALL	\$57,100.00	7,000 lbs.	405	650	260	340
1116	1 or 3	ALL	ALL	\$61,500.00	7,500 lbs.	440	710	280	370
1118	3	ALL	ALL	\$67,300.00	8,000 lbs.	505	815	320	430
1120	3	ALL	ALL	\$71,500.00	8,700 lbs.	560	905	360	475
1122	3	ALL	ALL	\$79,200.00	9,500 lbs.	610	990	390	520
1126	3	ALL	ALL	\$89,300.00	11,000 lbs.	715	1,155	455	605

^{*} Measured in wet bushels per hour (BPH)

Printer is optional w/ GSI VISION Network Control add \$1950 List for printer

For CGA approval on above models add \$1100 list



VISION Network Control System Integrated Moisture Control

Touch Screen Controls

All temps set at main control box

Watchdog remote monitoring system capable

Fan/Heater bypass

Every shutdown monitored and saved in the error shutdown history

Continuous flow or staged batch

Out of Grain--Unload Cleanout

Easily remoteable control center

Load and unload auxiliary starters

Galvanized fan housing, control cabinet and auger housing

Low speed vane axial fans, LP models have the exclusive "Blue Burn System"

Solid state ignition and flame sensing

Externally adjustable vaporizers

Internal and external meter roll cleanout

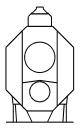
Heavy duty meter rolls and drive

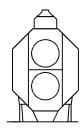
Solid dividers, every two feet

Perforated wet bin standard

Waterproof controls







1200 Series

1200S Series

1200 SERIES

						Wet Bus		Wet Bush	•
Model	Electric	al Power	_		Approx	He	at	Co	Ol
Number	Phase	Voltage	Fuel	List Price	Dryer Wt	10 pt.*	5 pt.*	10 pt.*	5 pt.*
1214	1 or 3	ALL	LP or NG	\$68,600.00	7,600 lbs.	415	680	250	400
1216	1 or 3	ALL	LP or NG	\$73,100.00	8,200 lbs.	475	765	290	465
1218	1 or 3	ALL	LP or NG	\$80,700.00	9,000 lbs.	520	840	315	505
1220	1 or 3	ALL	LP or NG	\$86,700.00	9,800 lbs.	590	950	345	560
1222	3	ALL	LP or NG	\$93,900.00	10,500 lbs.	650	1,055	395	640
1226	3	ALL	LP or NG	\$107,800.00	12,000 lbs.	730	1,180	450	725
				1200S S	ERIES				
1214S	1 or 3	ALL	LP or NG	\$80,100.00	9,500 lbs.	381	680	220	325
1218S	1 or 3	ALL	LP or NG	\$92,100.00	11,500 lbs.	520	840	240	385
1220S	1 or 3	ALL	LP or NG	\$98,000.00	14,500 lbs.	590	950	280	425
1222S	1 or 3	ALL	LP or NG	\$105,300.00	15,500 lbs.	650	1,055	300	485
1226S	3	ALL	LP or NG	\$119,200.00	18,500 lbs.	730	1,180	375	600

^{*} Measured in wet bushels per hour (BPH)

Printer is optional w/ GSI VISION Network Control add \$1950 List for printer For CGA approval on 1200 and 1200S models add \$2200 list





60	3	4	ı
vu	J	-	ᆫ

Models	3020L	4026L	6034L	7534L	1038L				
Dimensions - Include 29" fold-up wet bin									
Transport Length	29' 2"	35' 2"	43' 2"	43' 2"	47' 2"				
Transport Width	8' 0"	8' 0"	8' 0"	8' 0"	8' 0"				
Transport Height	12' 10"	12' 10"	12' 10"	12' 10"	12' 10"				
Installed Length	33' 3"	39' 3"	48' 9"	48' 9"	52' 9"				
Installed Width	8' 0"	8' 0"	11' 0"	11' 0"	11' 0"				
Width w/ heat reclaimer	11' 0"	11' 0"	11' 0"	11' 0"	11' 0"				
Installed Height	17' 10"	17' 10"	17' 10"	17' 10"	17' 10"				
Fans									

	CENTRIFUGAL	CENTRIFUGAL	CENTRIFUGAL	CENTRIFUGAL	CENTRIFUGAL
	30 HP	40 HP	60 HP	75 HP	100 HP
Heater(s) BTU/HR(MM)	7	9	12	12	12
Augers					
Top Auger (HP/BPH)	7.5 HP/2800	10 HP/2800	10 HP/2800	10 HP/2800	15 HP/2800
Bottom Auger (HP/BPH)	7.5 HP/1360	7.5 HP/1770	10 HP/2315	10 HP/2315	10 HP/2585
Metering Roll Drive	1/3 HP DC SCR	1/3 HP DC SCR	1/3 HP DC SCR	1/3 HP DC SCR	1/3 HP DC SCR
Electrical Load(MRA)	E	Excludes auxiliary	load and unload	equipment amps	3
Three Phase 230 Volt	117	155	205	240	310
Three Phase 460 Volt	59	78	103	120	155
Holding Capacity (Total)	595	775	1010	1010	1129
Holding Capacity (Column)	460	600	781	781	873



7534L



1038L

VISION Network Control System Integrated Moisture Control Touch Screen Controls

HI-LO Plenum Temperature control

Out of Grain--Unload Cleanout

Pressure Dry/Vacuum Cool, Full heat continuous flow or Pressure Dry/Pressure Cool drying modes

Load and unload auxiliary starters

Extremely Quiet Low speed Centrifugal fan

Solid state ignition

Externally adjustable vaporizers

Internal and external meter roll cleanout

Heavy duty 4" meter rolls and variable speed drive

Solid dividers, every two feet

Perforated 13" wet bin standard

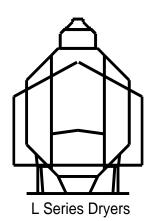


3020L

							Wet B	ushels	Wet B	ushels	Wet Bu	ushels
Model	Electric	al Power		Column		Approx	Full	Heat	Pres	sure	Vacı	ıum
Number	Phase	Voltage	Fuel	Length	List Price	Dryer Wt	10 pt.*	5 pt.*	10 pt.*	5 pt.*	10 pt.*	5 pt.*
3020L	3	ALL	ALL	20	\$116,100.00	11,500 lbs.	550	945	332	573	350	595
4026L	3	ALL	ALL	26	\$139,800.00	13,700 lbs.	720	1220	431	745	455	774
6034L	3	ALL	ALL	34	\$163,000.00	18,500 lbs.	940	1610	563	973	585	1010
7534L	3	ALL	ALL	34	\$164,300.00	18,600 lbs.	980	1680	589	1017	620	1070
1038L	3	ALL	ALL	38	\$171,300.00	20,200 lbs.	1100	1900	668	1155	700	1210

^{*} Measured in wet bushels per hour (BPH)

Printer is optional w/ GSI VISION Network Control add \$1950 List for printer For CGA approval on above add \$1100 list.



Prices and specifications subject to change without notice. All items F. O. B. Newton, Illinois.

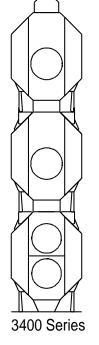
July 16, 2007

STACKABLE SERIES MODELS

2300 SERIES

Model					Approx	Wet Bus		Wet Bush	-
Number	Phase	Voltage	- Fuel	List Price	Dryer Wt	не 10 pt.*	at 5 pt.*	10 pt.*	5 pt.*
2314	1 or 3	ALL	LP or NG	\$114,800.00	16,000 lbs.	900	1,455	615	995
2318	3	ALL	LP or NG	\$131,900.00	19,000 lbs.	1,120	1,805	770	1,235
2320	3	ALL	LP or NG	\$131,900.00	21,000 lbs.	1,126	2,010	850	1,375
2322	3	ALL	LP or NG	\$153,500.00	22,500 lbs.	1,355	2,195	930	1,500
2326	3	ALL	LP or NG	\$172,400.00	25,000 lbs.	1,670	2,700	1,130	1,835
2320	3	ALL	LI 01110	ψ172, 4 00.00	20,000 103.	1,070	2,700	1,100	1,000
				3400 S	ERIES				
3414	1 or 3	ALL	LP or NG	\$171,100.00	23,000 lbs.	1,355	2,190	840	1,340
3418	3	ALL	LP or NG	\$200,800.00	26,500 lbs.	1,680	2,720	1,035	1,665
3420	3	ALL	LP or NG	\$217,300.00	29,500 lbs.	1,825	2,950	1,120	1,800
3422	3	ALL	LP or NG	\$231,300.00	30,500 lbs.	2,040	3,300	1,250	2,015
3426	3	ALL	LP or NG	\$259,600.00	35,000 lbs.	2,475	4,000	1,520	2,445

Printer is optional w/ GSI VISION Network Control add \$1950 List for printer



2300 Series

Pedestal Bases for Stack Stiffner Supports included in List Price of Dryer.

Standard on all Stack Dryers. D01-1100** 36" Base Unit LEG-036*** 36" Tall Leg

Available for all Stack Dryers D01-1104** 18" Base Unit LEG-018*** 18" Tall Leg

**6 required on 12' & 14' series. 8 required on 18' series

10 required on 20' & 22' series.

12 required on 26' series.

***4 required on 14', 18', 22' & 26' 2 required on 12' & 20' series.

For CGA approval on 2300 add \$3300 list, add \$4400 for 3400

Part Number		List Price
TP-08	Trash Pan Kit, 8' Dryer	\$460.00
TP-12	Trash Pan Kit, 12' Dryer	\$660.00
TP-14	Trash Pan Kit, 14' Dryer	\$970.00
TP-16	Trash Pan Kit, 16' Dryer	\$1,080.00
TP-18	Trash Pan Kit, 18' Dryer	\$1,170.00
TP-20	Trash Pan Kit, 20' Dryer	\$1,280.00
TP-22	Trash Pan Kit, 22' Dryer	\$1,590.00
TP-26	Trash Pan Kit, 26' Dryer	\$1,790.00
TP-34	Trash Pan Kit, 34' Dryer	\$2,340.00
TP-38	Trash Pan Kit, 38' Dryer	\$2,610.00

	WE.	Additional Price For		
		Galvanized Steel	Stainless Steel	Stainless Wet Bin on
	Dryer Length	List Price	List Price	Dryers With Wet Bin
All dryers are equipped with 13"	8 ft.	\$954.00	\$3,085.00	\$2,131.00
Low Profile wet bins as standard	12 ft.	\$1,431.00	\$4,625.00	\$3,194.00
equipment. To price with a standard	14 ft.	\$1,669.00	\$5,400.00	\$3,731.00
top please deduct the galvanized	16 ft.	\$1,908.00	\$6,170.00	\$4,262.00
steel list price from price of dryer.	18 ft.	\$2,146.00	\$6,999.00	\$4,853.00
	20 ft.	\$2,384.00	\$7,710.00	\$5,326.00
Wet Bin prices are in lieu of stan-	22 ft.	\$2,622.00	\$8,490.00	\$5,868.00
dard top.	26 ft.	\$3,100.00	\$10,020.00	\$6,920.00
•	34 ft.	\$4,053.00	\$13,100.00	\$9,047.00
	38 ft.	\$4.529.00	\$14.650.00	\$10.121.00

29" wet bin is available. List price for Galvanized is \$105.00 additional per foot of basket. List price for Stainless is \$188.00 additional per foot of basket.

STAINLESS STEEL PRICING

	Column	All Outside	Top Outside	Top & Sides	*Rice Option All Inside
Model	Length	Screens	Only	Outside Only	& Outside Screens
108	8	\$4,600.00	\$1,240.00	\$2,240.00	\$8,320.00
112	12	\$6,600.00	\$1,850.00	\$3,990.00	\$9,870.00
114, 1214, 1214S	14	\$7,600.00	\$2,180.00	\$4,690.00	\$14,570.00
116, 1216	16	\$8,600.00	\$2,480.00	\$5,360.00	\$16,670.00
118, 1218, 1218S	18	\$9,600.00	\$2,780.00	\$6,020.00	\$18,720.00
120, 1220, 1220S, 3020L	20	\$10,600.00	\$3,110.00	\$6,710.00	\$20,830.00
122, 1222, 1222S	22	\$11,600.00	\$3,410.00	\$7,370.00	\$22,890.00
126, 1226, 1226S, 4026L	26	\$13,600.00	\$4,030.00	\$8,720.00	\$27,030.00
6034L, 7534L	34	\$21,600.00	\$5,240.00	\$11,350.00	\$35,270.00
1038L	38	\$25,600.00	\$5,860.00	\$12,680.00	\$39,420.00
		Complete	Partial 1	Partial 2	
2314	14	\$15,600.00	\$9,600.00		\$29,320.00
2318	18	\$18,600.00	\$12,320.00		\$37,680.00
2320	20	\$21,600.00	\$13,720.00		\$41,860.00
2322	22	\$24,600.00	\$15,100.00		\$46,230.00
2326	26	\$27,600.00	\$17,820.00		\$54,590.00
3414	14	\$24,600.00		\$12,130.00	\$44,680.00
3418	18	\$27,600.00		\$15,580.00	\$56,900.00
3420	20	\$31,600.00		\$17,320.00	\$63,250.00
3422	22	\$32,600.00		\$19,060.00	\$69,560.00
3426	26	\$40,600.00		\$22,520.00	\$82,160.00

Partial 1: All outside screens of top module and top outside angle of bottom module.

Partial 2: All outside screens of top module and top and side outside screens of middle module.

Small grain perforations (0.050") not available in stainless steel. *GSI recommends this option for drying rice.

GRAIN SAMPLER				
	Part Number	List Price		
	420-2349-9-A	\$65.00		

Grain Sampler (Standard on new dryer)

Item

	HEAT	RECLAIMER	
	Dryer	Part Number	List Price
1200 Series			
	14 ft.	1214-HR01	\$7,550.00
	16 ft.	1216-HR01	\$7,840.00
	18 ft.	1218-HR01	\$8,070.00
	20 ft.	1220-HR01	\$8,340.00
	22 ft.	1222-HR01	\$8,650.00
	26 ft.	1226-HR01	\$10,260.00
2000 Series			
	14 ft.	2014-HR01	\$16,720.00
	18 ft.	2018-HR01	\$18,740.00
	20 ft.	2020-HR01	\$19,710.00
	22 ft.	2022-HR01	\$20,670.00
	26 ft.	2026-HR01	\$22,610.00
3000 Series			
	14 ft.	3014-HR01	\$22,460.00
	18 ft.	3018-HR01	\$24,750.00
	20 ft.	3020-HR01	\$25,840.00
	22 ft.	3022-HR01	\$27,080.00
	26 ft.	3026-HR01	\$29,230.00
L Series (Vacu	um Cool Only	y)	
	20 ft.	HR-3020L	\$3,860.00
	26 ft.	HR-4026L	\$4,640.00
	34 ft.	HR-6034L	\$5,460.00
	38 ft.	HR-1038L	\$10,720.00

NOISE SUPPRESSOR KIT

Dryer	Part Number	List Price		
108, 112, 114, 116, 118, 120, 122, 126	1100-NS01	\$1,770.00		
1214, 1216, 1218, 1220, 1222, 1226	1200-NS01	\$3,300.00		
12, 14, 18, 20, 22, & 26	1200S-NS01	\$5,940.00		
ft. stacked series	2000-NS01	\$9,970.00		
n. stacked conce	3000-NS01	\$14,070.00		
All Multi Fan Models With Heat Reclaimer	1200-NSHR 2000-NSHR	\$1,980.00 \$5,720.00		
	3000-NSHR	\$9,820.00		

REMOTE MOUNTING CONTROL BOX

Wiring to remote mount Vision or Competitor List Price
Control box (Bottom box Only) \$15.00 por foot

MOISTURE MANAGER

Part Number

DO4-0379 Moisture control when purchased seperately for retrofit. Includes printer and Sampler \$6050.00

SHRIN	(WRAP
For Dryer	Transport

Column Length	Part Number	Net Price After Cash
8'-10'	SHRINK-10	\$248.00
12'-18'	SHRINK-18	\$386.00
20'-26'	SHRINK-26	\$524.00
34'-38'	SHRINK-38	\$726.00

DISCHARGE AUGER EXTENSION

10" Diameter Tube	Part Number	List Price
2'	CD-AE02A	\$574.00
4'	CD-AE04A	\$772.00
6'	CD-AE06A	\$947.00
8'	CD-AE08A	\$1,145.00
Fill Extension	MF-AE02L	\$733.00
Discharge Box Bypass In lieu of Standard	D01-1172	\$61.00
Front Fill Option		\$50.00
Front Discharge Standard (d	lischarges under fans)	\$300.00
Front Discharge Thru-Hitch hitch) 6' minimum discharge	•	
but not included.		\$500.00

TRANSPORT KITS

Model	Part Number	List Price
8 ft. series	TK-01-B	\$2,270.00
12 ft. series	TK-02-B	\$3,870.00
14, 16 ft. series	TK-02S-B	\$4,000.00
18, 20, 22 ft. series	TK-03-B	\$5,730.00
26 ,34 ,38 ft. series	TK-04-B	\$7,860.00

CRANE BRACKETS

Crane bracket kit - top models (used on single module dryers and top modules of stack dryers)	Part Number D04-0128	List Price \$193.00	
Crane bracket kit - bottom module (used on bottom and middle modules of stack dryers)	D04-0157	\$70.00	

WATCHDOG

Part Number		List Price
DO3-0358	Standard System (World Wide Access)	\$1995.00
DO3-0359	Short Haul (No Modem On-site Computer)	\$1995.00

STAINLESS STEEL GRAIN INVERTERS

Grain Inverter	Part Number	List Price
(per foot of	D01-1490S	\$599.00
hasket)	201 11000	

Prices and specifications subject to change without notice. All items F. O. B. Newton, Illinois.

26'

DRYER STEEL LEG SUPPORTS

Leg)-(column length of dry	Leg)-(column length of dryer). Example: 26' long LEG-018 18" Tall				, 16" Tall 18" Tall 24" Tall	\$55.00 \$57.00 \$59.00	
dryer w/ 30" legs, part number for package is LEG- 030-26				LEG-03	30	30" Tall 36" Tall	\$64.00 \$68.00
All leg packages include	frame step	assembly	1	LEG-04	12	42" Tall	\$71.00
on front and rear.	nd rear. Leg Length						
Dryer Column Length	16"	18"	24"	30"	36"	42"	
8'	\$508.00	\$521.00	\$572.00	\$609.00	\$647.00	\$710.00	
12'	\$609.00	\$635.00	\$685.00	\$735.00	\$787.00	\$863.00	
14-16'	\$724.00	\$735.00	\$800.00	\$863.00	\$913.00	\$1,002.00	
18-20'	\$825.00	\$851.00	\$913.00	\$990.00	\$1,054.00	\$1,142.00	
22'	\$939.00	\$964.00	\$1,040.00	\$1,117.00	\$1,192.00	\$1,294.00	

L-SERIES LEG EXTENSIONS

\$1,040.00 \$1,065.00 \$1,154.00 \$1,243.00 \$1,332.00 \$1,434.00

L-Series Dryers are equipped with		Leg Length			
,	Dryer Column Length	30"	36"	48"	
24" Legs Standard. L-Series Leg	20'	\$92.00	\$182.00	\$356.00	
Extensions include extension for	26'	\$112.00	\$222.00	\$437.00	
for housing	34'	\$129.00	\$259.00	\$517.00	
fan housing.	38'	\$129.00	\$259.00	\$517.00	

FRAME STEPS*

To be used to extend ladder on front of non stack dryers for access to fa	n when dryer is on legs.	
2 rung step assembly (extends 6" below frame)	D01-1196	\$69.00
3 rung step assembly (extends 18" below frame)	D01-1197	\$91.00
4 rung step assembly (extends 30" below frame)	D01-1567	\$112.00

^{*} Not needed if you have purchased a leg assembly package above.

SERVICE PLATFORM

Service Platform		Part Number	LIST Price
(extra unit)	All	SP-01-04	\$2,240

SOFT STARTS L SERIES

		List Price	
Dryer	Model	220 Volt	460 Volt
3020L	ESS-30B3	\$8,822.00	\$6,030.00
4026L	ESS-40B3	\$11,151.00	\$6,030.00
6034L	ESS-60B3	\$1,327.00	\$7,589.00
7534L	ESS-75B3	\$12,682.00	\$9,473.00
1038L	ESS-100B3	\$14,160.00	\$9,038.00

PGC PNEUMATIC GRAIN CLEANER

Benefits of the PGC include:

Removal of light foreign material occurs at the most optimum moment, when grain is in suspension.

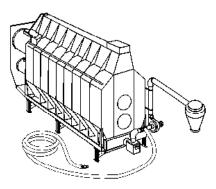
Removing light materials improves air flow during storage aeration.

Removing bees' wings (red dog) reduces the potential of plugged aeration floors, elevator leg boots, heads, and distributors.

Removing some foreign material increases grain quality and reduces possible dockage at the elevator. Low cost, low maintenance, high return.

GSI PGC can also be adapted to other areas of the grain system to increase the cleaning potential. Less bees' wings (red dog) and foreign matter around the drying facility results in a cleaner, more desirable working atmosphere.

Part Number	Description	List Price
PGC-01-GSI	Grain Cleaner Kit	\$3,250.00
002-1338-9	1.5 HP 1 PHASE 115/230 TEFC 56	\$423.00
002-1339-7	1.5 HP 3 PHASE 230/460 TEFC 56	\$415.00



AUTOMATIC ELECTRIC SHUT-OFF VALVE

Model No.	Description	List Price
D28-0001	LP 3/4" Automatic Electric Shut-off Valve	\$2,352.00
031-1063-2	NG 1-1/2" Automatic Electric Shut-off Valve	\$1,136.00

These are hand operated electric valves that are used on the incoming gas supply, where desired or required by code. Standard equipment on all Stack and Centrifugal Fan Grain Dryers.

HP INCREASES OF AUXILIARY LOAD & UNLOAD SYSTEMS

All single phase dryers include 7.5HP auxiliaries standard. Three phase 12' and shorter dryers have 7.5HP auxiliaries standard, three phase 14' to 18' dryers have 10HP standard, and three phase 20' and larger dryers have 15HP standard.

Description	List Price
Changing from 7.5HP to 10HP - load or unload	\$350.00
Changing from 7.5HP to 15HP - load or unload	\$350.00
Changing from 10HP to 15HP - load or unload	\$350.00

Note: Upgrades are not available for all models. Consult factory if required.

Continuous Flow Dry and Vacuum Cool mode for maximum efficiency

VISION Network Control System Integrated Moisture Control

Touch Screen Controls

Every shutdown monitored and saved in the error shutdown history

See through control panel door

Solid state ignition

Waterproof controls

Out of Grain--Unload Cleanout

Remote capable control center

Grain Inverters included in 1575 thru 24100 model dryers

Each dryer requires 1 truckload of freight

Model	Electric	al Power		Exterior		Capacity	/ (BPH)**
Number	Phase	Voltage	Fuel	Catwalks	List Price	5 Point	10 Point
1050	3	230	NG	0	\$140,500	1000	600
1050	3	230	LP*	0	\$143,000	1000	600
1050	3	460	NG	0	\$136,400	1000	600
1050	3	460	LP*	0	\$138,800	1000	600
1260	3	230	NG	0	\$151,600	1200	720
1260	3	230	LP*	0	\$154,100	1200	720
1260	3	460	NG	0	\$147,400	1200	720
1260	3	460	LP*	0	\$149,900	1200	720
1575	3	230	NG	1	\$189,000	1500	900
1575	3	230	LP*	1	\$196,400	1500	900
1575	3	460	NG	1	\$183,000	1500	900
1575	3	460	LP*	1	\$190,300	1500	900
1875	3	230	NG	2	\$214,300	1800	1080
1875	3	230	LP*	2	\$221,600	1800	1080
1875	3	460	NG	2	\$207,800	1800	1080
1875	3	460	LP*	2	\$215,200	1800	1080
20100	3	230	NG	2	\$224,100	2000	1200
20100	3	230	LP*	2	\$231,400	2000	1200
20100	3	460	NG	2	\$216,000	2000	1200
20100	3	460	LP*	2	\$223,300	2000	1200
24100	3	230	NG	3	\$237,800	2400	1440
24100	3	230	LP*	3	\$245,100	2400	1440
24100	3	460	NG	3	\$229,700	2400	1440
24100	3	460	LP*	3	\$237,000	2400	1440

LP pricing includes the price on an internal vaporizer and high pressure regulator. Capacity measured in wet bushels.

Optional Equipment

	optional =	qu.p	
Grain Inverters 1050-1260**	\$6,380	Soft-Start - 1575/230v	\$8,285
Roof Walkway	\$578	Soft-Start - 1575/230v	\$8,285
Outside Catwalk	\$3,696	Soft-Start - 1575/460v	\$6,993
SS Grain Floor	\$5,725	Soft-Start - 1875/230v	\$8,285
Printer	\$2,048	Soft-Start1875/460v	\$6,993
Soft-Start - 1050/230v	\$6,384	Soft-Start - 20100/230v	\$8,285
Soft-Start - 1050/460v	\$5,082	Soft-Start - 20100/460v	\$6,993
Soft-Start - 1260/230v	\$7,455	Soft-Start - 24100/230v	\$8,285
Soft-Start - 1260/460v	\$5,198	Soft-Start - 24100/460v	\$6,993

Standard blower starting is across-the-line @ 460v and part-winding @ 230v. Electronic soft-starters may be required by the power company in certain locations.

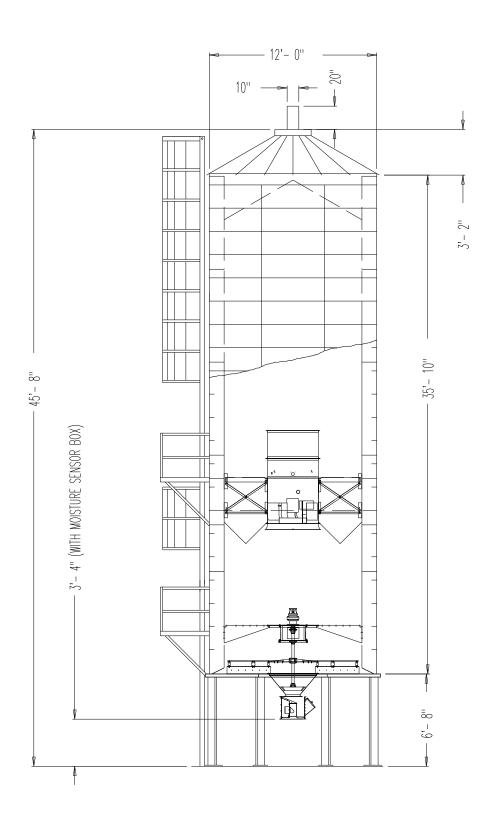
^{**}Adding Grain Inverters to 1050 or 1260 Dryer increases dryer overall height by 40"

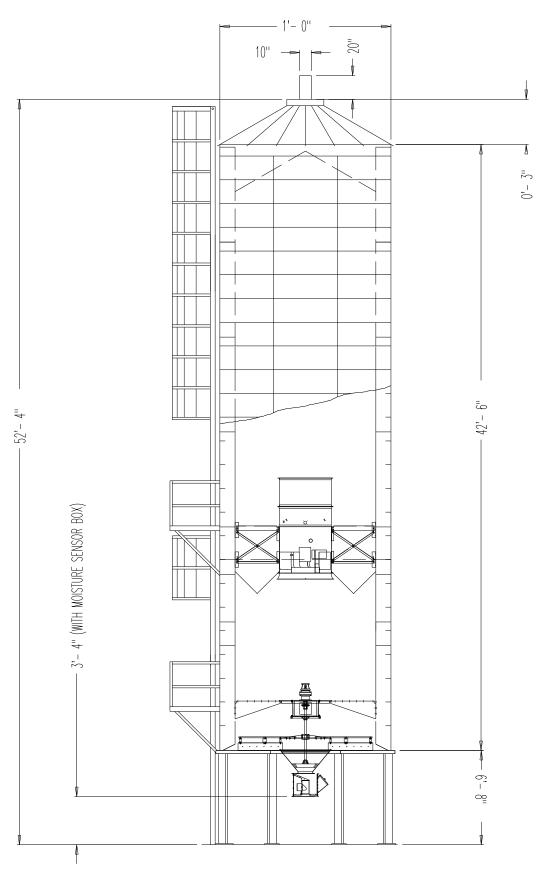
DEALER NET ERECTION LABOR PRICING

	Erection	Construction Zone Additions				
	and Wiring	Zone II	Zone III	Zone IV		
Model	Labor	250-499 miles	500-749 miles	750 + miles		
1050	\$16,200	\$1,340	\$2,270	\$3,090		
1260	\$18,100	\$1,340	\$2,270	\$3,090		
1575	\$19,800	\$1,340	\$2,270	\$3,090		
1875	\$23,300	\$1,340	\$2,270	\$3,090		
20100	\$25,000	\$1,340	\$2,270	\$3,090		
24100	\$28,100	\$1,340	\$2,270	\$3,090		

T-SERIES TOWER DRYER SPECIFICATIONS

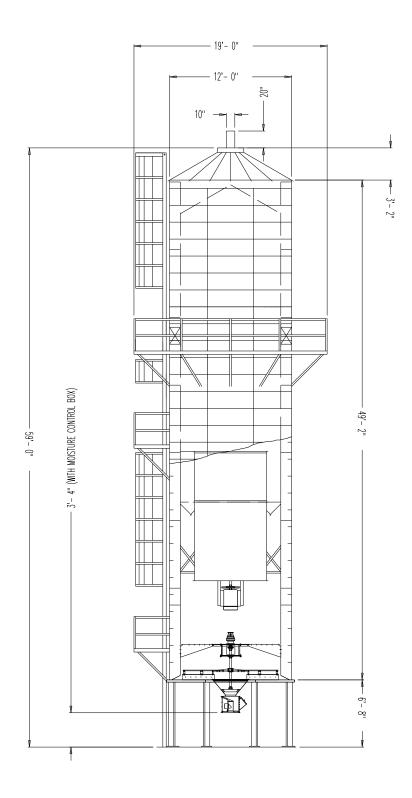
MODELS	1050	1260	1575	1875	20100	24100
Blower Size	43" Axial	43" Axial	8490	8542	8542	8600
Blower Rpm	1750	1750	1035	856	981	818
Blower Hp	50	60	75	75	100	100
Metering Hp	1	1	1	1	1	1
Drying Cfm	42,300	48,400	77,100	81,800	98,600	108,300
Cooling Cfm	14,500	17,500	38,550	40,900	49,300	54,150
Burner	11,100	11,100	16,654	17,669	21,298	23,393
Capacity (mBtu)						
Average	5,711	6,534	9,576	10,159	12,246	13,451
Heat Use (mBtu)						
Grain Column	12-3/4"	12-3/4"	12-3/4"	12-3/4"	12-3/4"	12-3/4"
Tower Diameter	12'-0"	12'-0"	12'-0"	12'-0"	12'-0"	12'-0"
Overall Height	45'-8"	52'-4"	59'-0"	69'-0"	75'-8"	85'-8"
Wet Holding (bu)	302	302	302	302	302	302
Heat Holding (bu)	610	756	914	1158	1256	1499
Cool Holding (bu)	219	268	305	354	451	500
Dryer Holding (bu)	1232	1427	1622	1915	2110	2401
Outside Catwalks	0	0	1	2	2	3
BPH	1000	1200	1500	1800	2000	2400
(20% - 15%)						
BPH	600	720	900	1080	1200	1440
(25% - 15%)						

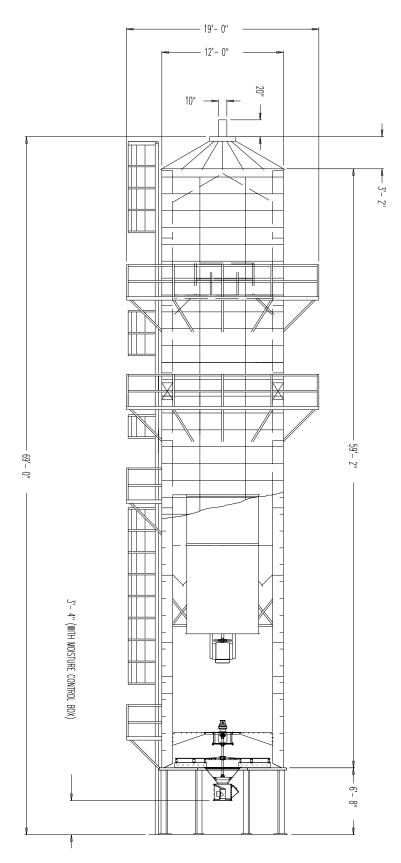




Prices and specifications subject to change without notice. All items F. O. B. Newton, Illinois.

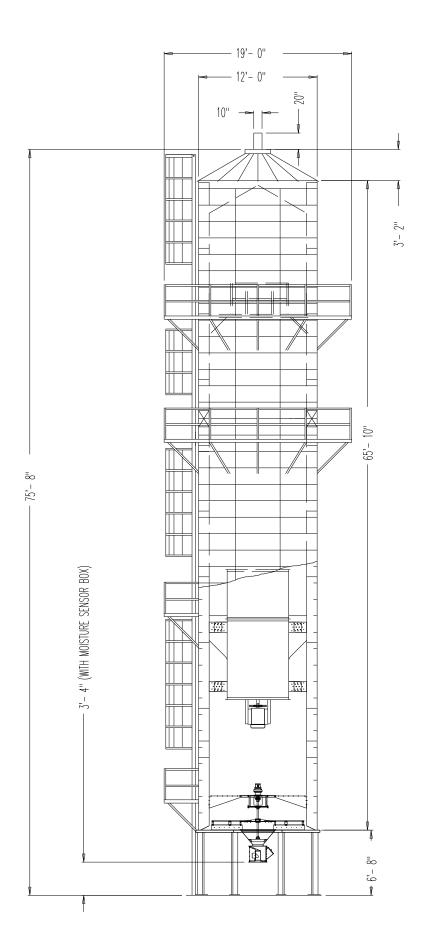
July 16, 2007

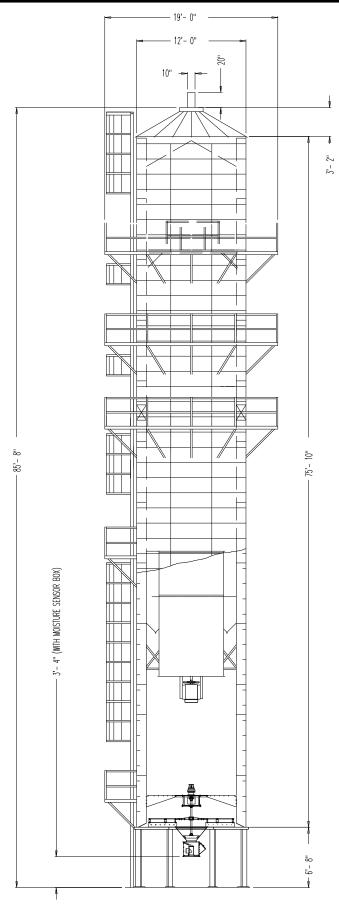




Prices and specifications subject to change without notice. All items F. O. B. Newton, Illinois.

July 16, 2007





Prices and specifications subject to change without notice. All items F. O. B. Newton, Illinois.

July 16, 2007

GSIGROUP



1004 E. Illinois St., Box 20 Assumption, IL 62510-0020 phone: 217-226-4421 fax: 217-226-4498 toll free fax: 800-353-8306

www.grainsystems.com